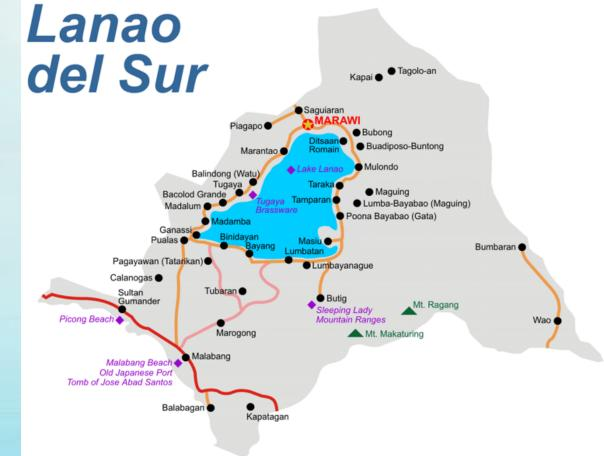




Profile:

- capital city
- 211,127 population, 1.52% annual growth rate
- **87.55 sq. km** land area
- 96 barangays, 47 considered urban
- home to NPC Agus 1 Hydro Electric Power Plant and the first of the six cascading Agus Hydro Power Plants.
- Economic hub of Lanao del Sur
- Seat of educational institutions including the main campus of MSU System
- economy is agriculture, trading
- called Meranaws








Profile:

- POVERTY: 60%
- HEALTH
 - ✓ 3 Gov't Medical Doctors1 Doctor to 67,261
- EDUCATION
 - ✓ Participation Rate for SY 2015-2016 Elementary - 88% Secondary - 73%
 - ✓ Cohort Survival Rate for SY 2015-2016 Elementary - 19% Secondary - 98%

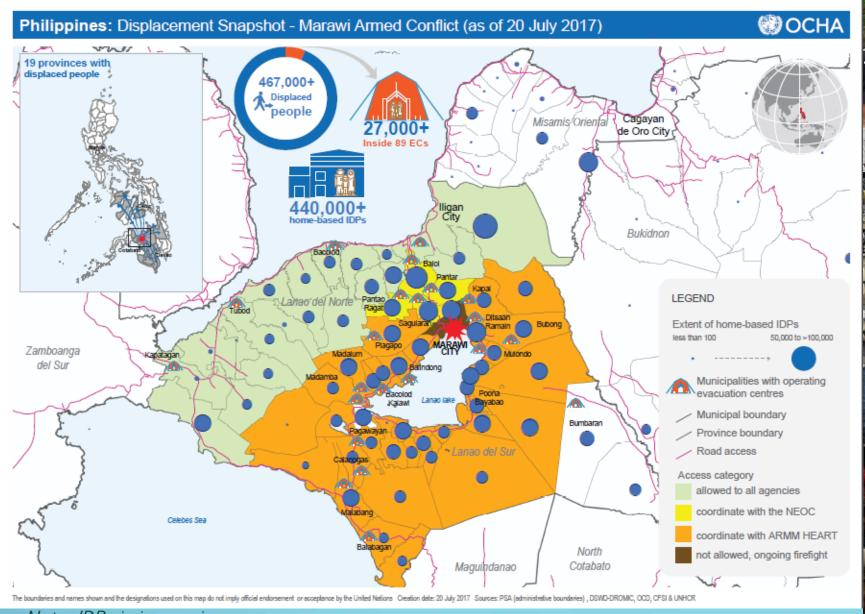








Impact: Massive DISPLACEMENT





Impact: EDUCATION

- Approximately 86,772 school children are displaced and 1993 affected employees
- 243 destroyed school facilities

SUMMARY OF AFFECTED EMPLOYEES

DIVISION/DISTRICT	
Marawi Cty	1,222
Ditsaan Ramain 1,2,3	212
Marantao 1,2	344
Saguiaran 1,2,3	215
TOTAL	1,993

SUMMARY OF AFFECTED SCHOOLS

ELEMENTARY SCHOOLS														
Division	Municipality	Total Districts		Scl	hool Cate	gory		Enrolment SY 2016-17						
			Public ES	Public PS	Total Public School	Total Private School	Total School	Public Elem	Public Primary	Total Public School	Total Private School	Total Enrolment		
Marawi	Marawi City	9	48	13	61	47	108	29,123	2,005	31,128	12,423	43,551		
LDS 1	Ditsaan-Ramain	3	12	4	16	0	16	4,760	596	5,356	0	5,356		
LDS 1	Marantao	2	15	17	32	1	33	7,663	1,849	9,512	99	9,611		
LDS 1	Saguiaran	3	13	16	29	2	31	4,643	1,447	6,090	216	6,306		
	TOTAL 17			50	138	50	188	46,189	5,897	52,086	12,738	64,824		

SECONDARY SCHOOL														
Division	Municipality	Total Districts			Categor	у								
					Total	Private School (JHS and SHS)	Total School	Public School			Private School			Total
			Public JHS Only	Public with SHS	Public			JHS (G7 to G10)	SHS	Total Public School	JHS (G7 to G10)	SHS	Total Private School	Enrolment
Marawi	Marawi City	9	3	5	8	38	46	3,888	522	4,410	11,294	2,418	13,712	18,122
LDS 1	Ditsaan-Ramain	3	0	0	0	0	0	0	0	0	0	0	0	0
LDS 1	Marantao	2	3	1	4	1	5	1,929	150	2,079	0	0	0	2,079
LDS 1	Saguiaran	3	1	2	3	1	4	1,552	195	1,747	0	0	0	1,747
	TOTAL	17	7	8	15	40	55	7,369	867	8,236	11,294	2,418	13,712	21,948

Impact: INFRASTRUCTURES & PROPERTIES

Estimated Cost of damages
Socio infra, equipment and facilities – PhP 8Billion
Houses – est 1000 houses partially/totally damaged – PhP 4Billion
Economic Loss - PhP 4Billion







of Marawi City

RECOVERY





Food Security Analysis:

FACTS:

- 1. Poverty
- 2. Sources of Income: agriculture (vegetable), trading, transportation,
- 3. Source of its products: nearby municipalities and Iligan City

IMPACT:

- 1. Loss of Agricultural produce (missed harvest season)
- 2. Potential loss of produce for next cropping season (high-risk)
- 3. Loss of Capital and Potential Gains

RECOVERY

- ☐ Continuing Relief Assistance (in different modalities)
- Clearing operation
- ☐ Construction of a Transitional Shelter,
- ☐ Livelihood (skills development, agriculture, employment)
- ☐ Post Assessment



■ INFRASTRUCTURE and LIFELINES

- 1. Procurement of heavy equipment for clearing and construction
- 2. Rehabilitation and construction of efficient water system
- 3. Rehabilitation of LASURECO for power generation; finding other alternative like solar system electrification
- 4. Rehabilitation & Construction of roads and bridges
- 5. Construction of a Marawi ring road which connects the Municipalities of Marantao, Saguiaran, and the Mun. of Ramain to Saguiaran bypassing Marawi City.
- 6. Completion of the Marawi to Cagayan de Oro national road via Tagoloan, LDS and Talakag, Bukidnon
- 7. Establishment and construction of public transportation system including terminals
- 8. Construction of ecological public market
- 9. Enhancement of ESWM Pland & Establishment of the ESWM facilities including MRFs, etc.



■ INFRASTRUCTURE and LIFELINES

- 1. Procurement of DRR equipment and facilities including response mobile cars
- 2. Construction of Headquarters for PNP
- 3. Construction of BFP with facilities
- 4. Construction of an integrated BJMP and facilities
- 5. Establishment of ecoparks



■ SOCIAL SERVICES

- 1. Support to the construction of permanent shelters
- 2. Construction of relocation sites for no-built zones
- 3. Construction of Rural Health Unit and Brgy. Health Stations
- 4. Procurement of Health equipment and facilities
- 5. Construction of Day Care Centers
- 6. Construction and Establishment of a multi-purpose Crisis center
- 7. Construction and Repairs of Schools
- 8. Construction of Youth Centers
- 9. Enhancing regulation and support to madaris, toril and other similar institutions



■ ECONOMIC

- 1. Integrated Farming Systems with demo farms, equipment and facilities
- 2. Establishments of a value-chain ensuring market linkage to production
- 3. Lake Lanao development
- 4. Ecological Farming System
- 5. Ports, Fish Landings and Ice Plants
- 6. Enhancing Tourism Opportunities & Services
- 7. Construction of Tourism Center and Display Centers
- 8. Support to private establishments/business sector

THANK YOU

and Together, We will Rise Again!